In the interest of conserving resources, we are no longer shipping manuals with products. Please visit www.clontech.com/manuals to obtain an electronic version.

PRODUCT: Mate & Plate[™] Library - Human Brain (Normalized)

CATALOG No. 630486

LOT NUMBER: 1407141A

STORAGE CONDITIONS

Store all components at -70°C. Do not refreeze.

SHELF LIFE

1 year from date of receipt under proper storage conditions.

SHIPPING CONDITIONS

Dry ice (-70°C).

mRNA SOURCE

Mixture of poly A+ RNA isolated from normal, whole brains from 8 male Caucasians, ages: 43-66; cause of death: sudden death.

CLONING VECTOR: pGADT7-RecAB

CLONING SITE: Sfi | A/Sfi | B

PRIMING METHOD: Sfi I (dT)₃₀ primed

YEAST GENOTYPE (Y187): MATa, ura3-

52, his3-200, ade2-101, trp1-901, leu2-3, 112, gal4∆, gal80∆, met–, URA3 :: GAL1_{UAS}-GAL1_{TATA}-LacZ, MEL1

DESCRIPTION

This yeast two-hybrid library was constructed from mRNA isolated from human brain tissue and transformed into yeast strain Y187. The cDNA was normalized prior to library construction to reduce the copy number of abundant cDNAs derived from highly represented mRNAs, thereby increasing the representation of low copy number transcripts. The normalization process combines a Duplex-Specific Nuclease (DSN) treatment and SMART[™] technology, reduces the number of clones that must be screened in your yeast two-hybrid assay, and facilitates the identification and characterization of novel protein-protein interactions.

The library was transformed into yeast strain Y187 and can be readily mated to a MATa GAL4 reporter strain, such as AH109 or Y2HGold (1), for screening.

PACKAGE CONTENTS

- 5 x 1.0 ml Mate & Plate Library - Human Brain (Normalized)
- 1 x 1.0 ml Mate & Plate Library - Control (pGADT7-T in Y187)

OTHER

- Matchmaker[™] Gold Yeast Two-Hybrid User Manual (PT4084-1)
- pGADT7-RecAB Vector Information (PT3718-5)

FOR RESEARCH USE ONLY

QUALITY CONTROL DATA

1. Quality Control Data

- A. Titer: ≥ 5 x 10⁷ cfu/ml
- B. Number of independent clones:
 - 3.2 x 10⁶ 1.56 kb
- C. Average cDNA size: D. cDNA size range:

(The cDNA was size-selected by excision from an agarose gel prior to cloning)

Continued on back of page.



United States/Canada 800.662.2566 Asia Pacific +1.650.919.7300 Europe +33.(0)1.3904.6880 Japan +81.(0)77.543.6116

Clontech Laboratories, Inc. ATakara Bio Company 1290 Terra Bella Ave. Mountain View, CA 94043 Technical Support (US) E-mail: tech@clontech.com www.clontech.com

(PA913041)

0.7 - 3.0 kb

Certificate of Analysis


QUALITY CONTROL DATA continued

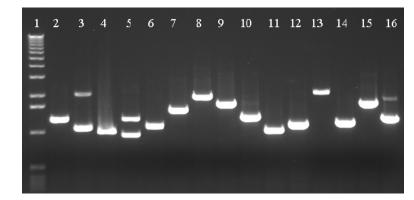
2. Quality Control Data for the Pretransformed Library in Yeast

Library Insert Size Screening

15 yeast colonies were randomly picked and screened by PCR using the Matchmaker AD LD-Insert Screening Amplimer Set (Cat. No. 630433)

15 of 15 colonies contained inserts as determined by PCR.





3. cDNA Normalization

cDNA generated using SMART technology was normalized using Duplex-Specific Nuclease (DSN) normalization (2, 3). Prior to cloning, the efficiency of normalization was assessed by virtual Northern blot analysis (4) comparing the abundance of β -actin and GAPDH in normalized and non-normalized human brain cDNA.

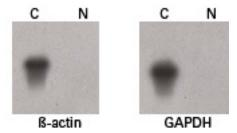


Figure 1. DSN-Normalization reduces the amount of highly abundant transcripts. Normalized (Lanes N) and non-normalized (Lanes C) human brain cDNA samples (PCR products) were electrophoresed on a 1.5% agarose gel and transferred to Hybond-N membrane. PCR-amplified probes of β -actin and GAPDH were labeled with 32P-dATP and hybridized to the membrane. GenBank Accession numbers: β -actin, NM_001101 and GAPDH, NM_002046.

REFERENCES

- 1. Pretransformed Mate & Plate™ Libraries (January 2008) Clontechniques XXIV(1):26–27.
- 2. Zhulidov, P. A., et al. (2004) Nucleic Acids Res. 32:e37.
- 3. Shagin, D. A., et al. (2002) Genom Res. 12:1942–1953.
- 4. Franz, O., et al. (1999) Nucleic Acids Res. 27:e3.



Mate & PlateTM Library - Human Brain (Normalized)

CATALOG NO.

630486

NOTICE TO PURCHASER:

Our products are to be used for research purposes only. They may not be used for any other purpose, including, but not limited to, use in drugs, in vitro diagnostic purposes, therapeutics, or in humans. Our products may not be transferred to third parties, resold, modified for resale, or used to manufacture commercial products or to provide a service to third parties without prior written approval of Clontech Laboratories, Inc.

Your use of this product is also subject to compliance with the licensing requirements listed below and described on the product's web page at <u>http://www.clontech.com.</u> It is your responsibility to review, understand and adhere to any restrictions imposed by these statements.

TRADEMARKS:

Clontech, the Clontech logo, Matchmaker, SMART, and Mate & Plate are trademarks of Clontech Laboratories, Inc.

All other marks are the property of their respective owners. Certain trademarks may not be registered in all jurisdictions. Clontech is a Takara Bio Company. ©2015 Clontech Laboratories, Inc. This document has been reviewed and approved by the Clontech Quality Assurance Department.

Clontech Laboratories, In	IC.			
A Takara Bio Company				
1290 Terra Bella Avenue, Mountain View, CA 94043, USA				
U.S. Technical Support: tech@clontech.com				11/20/2015
United States/Canada	Asia Pacific	Europe	Japan	
800.662.2566	+1.650.919.7300	+33.(0)1.3904.6880	+81.(0)77.543.6116	